open.michigan

Unless otherwise noted, the content of this course material is licensed under a Creative Commons Attribution 3.0 License.

http://creativecommons.org/licenses/by/3.0/

Copyright 2008, Lada Adamic

You assume all responsibility for use and potential liability associated with any use of the material. Material contains copyrighted content, used in accordance with U.S. law. Copyright holders of content included in this material should contact open.michigan@umich.edu with any questions, corrections, or clarifications regarding the use of content. The Regents of the University of Michigan do not license the use of third party content posted to this site unless such a license is specifically granted in connection with particular content objects. Users of content are responsible for their compliance with applicable law. Mention of specific products in this recording solely represents the opinion of the speaker and does not represent an endorsement by the University of Michigan. For more information about how to cite these materials visit http://michigan.educommons.net/about/terms-of-use.







Lab: prestige

Prestige in Pajek

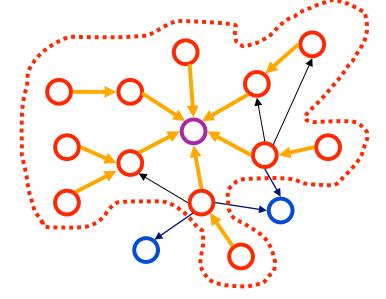
Calculating the indegree prestige

- Net>Partition>Degree>Input
- to view, select File>Partition>Edit
- if you need to reverse the direction of each tie first (e.g. lends money to -> borrows from): Net>Transform>Transpose



Prestige in Pajek

- Influence range (a.k.a. input domain)
 - Net>k-Neighbours>Input
 - enter the number of the vertex, and 0 to consider all vertices that eventually lead to your chosen vertex
 - to find out the size of the input domain, select Info>Partition
 - Calculate the size of the input domains for all vertices
 - Net>Partitions>Domain>Input
 - Can also limit to only neighbors within some distance



Proximity prestige in Pajek

- Direct nominations (choices) should count more than indirect ones
- Nominations from second degree neighbors should count more than third degree ones
- So consider proximity prestige

fraction of all vertices that are in i's input domain

average distance from i to vertex in input domain

 $C_p(n_i) =$

Opening a project file in Pajek

- File > Pajek Project File > Read
- Find SanJuanSur2.paj, which is associated with Chapter 9 of Exploratory Social Network Analysis by de Nooy et al.
- A project file can contain several network (.net), partition (.clu) and vector files (.vec) all in one bundle.

Proximity prestige in Pajek

_ fraction of all vertices that are in i's input domain

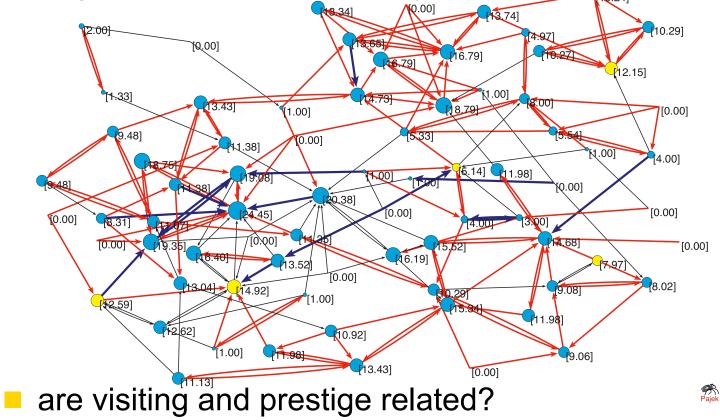
 $C_p(n_i) =$

average distance from i to vertex in input domain

- Net > Partitions > Domain > Input
 - Numerator appears under partitions as:
 - size of input domain in N...
 - Denominator appears under vectors as:
 - average distance from input domain in N9
 - Need to divide size of input domain by average distance
 - first create a vector from the partition
 - Partition > Make vector
 - use second vector drop-down menu to select av. distance
 - Vectors > divide first by second
 - this should give you a new vector with proximity prestige for each vertex

proximity prestige: example w/ haciendas in Costa Rican village

- Pajek project file to use: SanJuanSur2.paj
- edge: one family visits another
- yellow: leaders nominated by most other families as being important to community



using correlation to check correspondence

Let's use Pearson's correlation coefficient

- (Pajek can also give you Spearman's coefficient, see Ch. 9)
- to compare visiting proximity prestige and direct prestige nominations
- take # of leadership nominations (SanJuanSur_status.clu)
- Partitions > Make Vector
- Use second drop down menu to select your normalized proximity prestige
- Vectors > Info
 - Pearson correlation coefficient for the two vectors is 0.26 (not incredibly high, would be nice to see a p-value to see if it is significant, but you would need to export into stats software to do that...)

lab exercises:

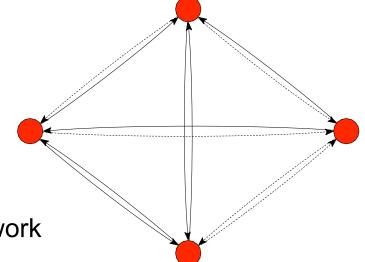
repeat this for input degree in the visitor's network

- which is more predictive
 - the number of families that directly visit
 - the "visiting" proximity prestige?
- repeat for output degree. which is more important, visiting or being visited?
- try undirected measures: betweenness, degree
 - how do they stack up?

reminder: graph density

- Of the connections that may exist between n nodes
 - directed graph

 e_{max} = n*(n-1)
 each of the n nodes can connect to (n-1) other nodes
 - undirected graph e_{max} = n*(n-1)/2 since edges are undirected, count each one only once
- What fraction are present?
 - density = e/ e_{max}
 - For example, out of 12 possible connections, this graph has 7, giving it a density of 7/12 = 0.583



- But it is more difficult for a larger network to achieve the same density
- measure not useful for comparing networks of different densities

density in Pajek

Info> Network > General

- returns two numbers
 - "loops allowed": calculation if self-edges were allowed
 - "no loops allowed": calculation if self-edges were not possible
- usually we are dealing with a network with no self-edges, and you'll want the second, "no loops allowed" number
- assuming your graph has no self-loops, which of the two density calculations do you expect to give you the larger value? Why?

lab wrap up

- Prestige is centrality applied to directed edges
- We learned how to use Pajek to calculate
 - indegree
 - proximity prestige
- A way to validate centrality and prestige measures based on the social network is to correlate them with other prestige values for nodes
 - We learned how to correlate two vectors using Pajek
- The density of a network is the proportion of edges that are present out of all the edges that could be there
 - Density is easy to compute with Pajek, but difficult to interpret when comparing networks of different sizes